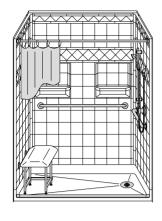
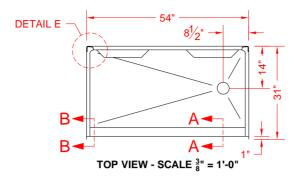
MODEL: 5LDS5430B17T*

ALL ACCESSORIES OPTIONAL

BARRIER FREE

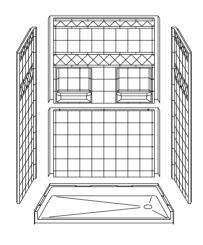


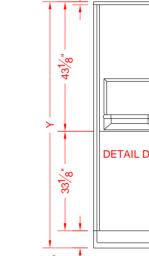


DETAIL B



PERSPECTIVE VIEW - N.T.S.





Features:

- -Molded, 5 piece gelcoat/fiberglass shower module
- -"Diamond Tile" wall finish, white (standard) -Integral full wood backing for strength and unlimited accessory placement
- -On all threshold heights 1-1/2" or taller, no mud set is required
- -On all threshold heights 1-1/4" or shorter, no mud set is required and an anchoring adhesive kit is supplied

	UNIT	THRESHOLD
	HEIGHT	HEIGHT
MODEL#	Υ	Z*
5LDS5430B17T	82"	1-3/4" MIN.
5LDS5430B2T	82-1/4"	2" MAX.

ASSEMBLY VIEW - N.T.S.

FRONT ELEVATION - SCALE: $\frac{3}{8}$ " = 1'-0"

DETAIL F

* - SEE BACK FOR DETAIL SECTIONS

PRODUCT SPECIFICATIONS:

-Multi piece shower module shall be constructed of gelcoat/fiberglass with full integral plywood backing -Rough-In: Stud opening +1/4" -0" Nominal Dimensions.

C.S.I. FORMAT SPECIFICATION TEXT AVAILABLE

PRODUCT INFORMATION:

- -Accessories: Polished chrome/satin stainless standard, others available.
- -Colors: White as standard, others to match any major fixture manufacturer, also available with sprayable solid surface in many colors
- -Custom curb heights, other than shown, are available (between min. and max.)

ACCESSORIES:

INSTALLED BY OTHERS:

-Grab bar

- -Seat, folding
- -Mixing valve, pressure balanced, lever handle, preplumbed tree to supply elbow
- -Curtain and rod
- -T-Shaped Rubber WaterStopper Kit
- -Semi-permanent Threshold Adaptor
- -Caulkless drain

CODES:

57"

Designed and manufactured in compliance with the following standards and codes:

-A.N.S.I. Z124.2 Standards for Plastic Showers

NOTICE OF LIMITATION:

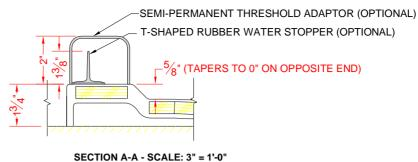
Does not meet:

-I.P.C. International Plumbing Code -U.P.C. Uniform Plumbing Code



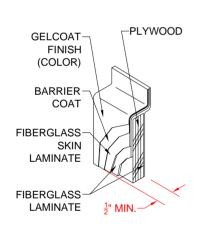
We reserve the right to make revisions without notice in the design of fixtures or in packaging unless this right has specifically been waived at the time the order is accepted.



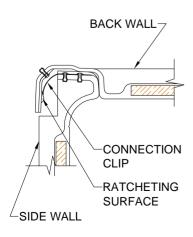


SEMI-PERMANENT THRESHOLD ADAPTOR (OPTIONAL) T-SHAPED RUBBER WATER STOPPER (OPTIONAL)

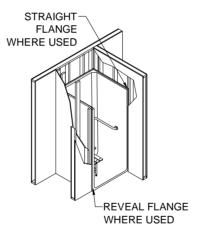
SECTION B-B - SCALE: 3" = 1'-0" **OTHER THRESHOLD HEIGHTS AVAILABLE UPON REQUEST**



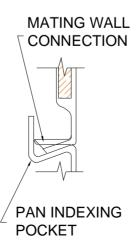
DETAIL B - SCALE: 3" = 1'-0" WALL SECTION DETAIL

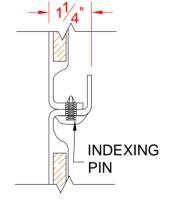


DETAIL E - SCALE: NTS WALL JOINT DETAIL



DETAIL C - SCALE: NTS TYPICAL FRAMING





DETAIL D - SCALE: NTS BACKWALL JOINT DETAIL

