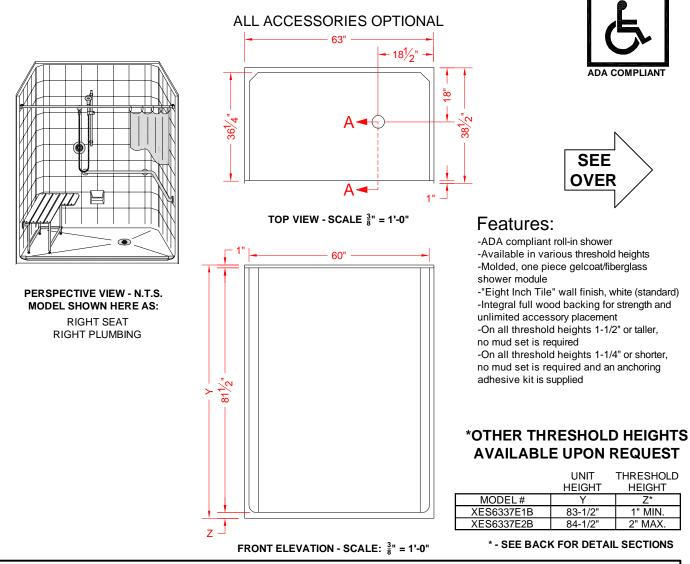
## MODEL: XES6337E1B\*

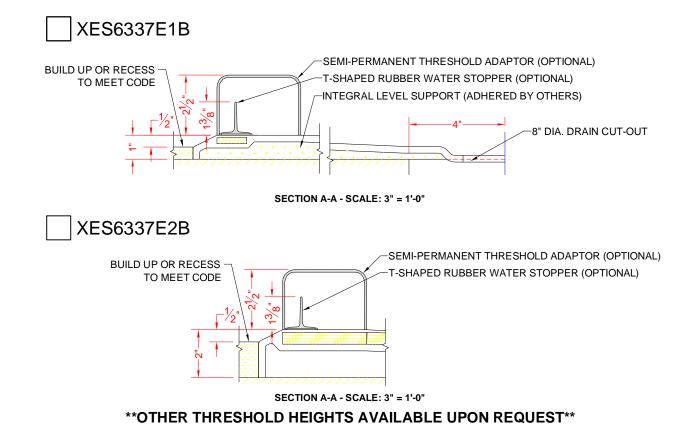


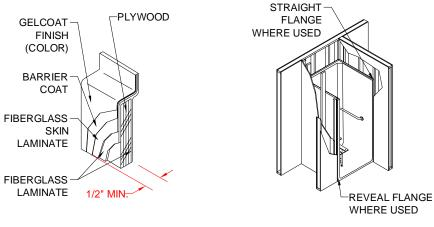
## PRODUCT SPECIFICATIONS:

-One piece shower module shall be constructed of gelcoat/fiberglass with full integral plywood backing -Rough-In: Stud opening +1/4" -0" Nominal Dimensions.

C.S.I. FORMAT SPECIFICATION TEXT AVAILABLE

C.S.I. FORMAT SPECIFICATION TEXT AVAILABLE		
PRODUCT INFORMATION: -Accessories: Factory installed, unless prone to damage during installation/shipping. Polished chrome/satin stainless standard, others available. -Colors: White as standard, others to match any major fixture manufacturer, also available with sprayable solid surface in many colors -Custom curb heights, other than shown, are available (between min. and max.)	ACCESSORIES: INSTALLED AT FACTORY: -Grab bar -Seat, folding -Mixing valve, pressure balanced, lever handle, pre-plumbed tree to supply elbow -Soap dish <u>INSTALLED BY OTHERS:</u> -Curtain and rod -T-Shaped Rubber WaterStopper Kit -Semi-permanent Threshold Adaptor -Caulkless drain	CODES: Designed and manufactured in compliance with the following standards and codes: -A.N.S.I. Z124.2 Standards for Plastic Showers -I.P.C. International Plumbing Code -A.D.A. Accessibility Guildelines for Buildings and Facilities -A.N.S.I. A117.1 Accessible and Usable Buildings and Facilities -U.P.C. Uniform Plumbing Code NOTICE OF LIMITATION: -Recess as needed to meet code -Adhere to floor as required
We reserve the right to make revisions without notice in the design of fixtures or in packaging unless this right has specifically been waived at the time the order is accepted.		page 1 of 2





DETAIL B - SCALE: 3" = 1'-0" WALL SECTION DETAIL DETAIL C - SCALE: NTS TYPICAL FRAMING



page 2 of 2