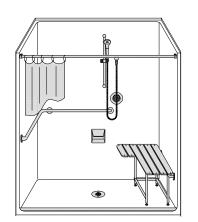
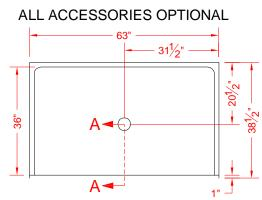
MODEL: LSS6337A75B*

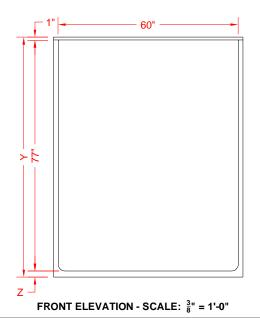


PERSPECTIVE VIEW - N.T.S. MODEL SHOWN HERE AS: RIGHT SEAT

RIGHT PLUMBING



TOP VIEW - SCALE $\frac{3}{8}$ " = 1'-0"







Features:

-ADA compliant roll-in shower -Available in various threshold heights -Molded, one piece gelcoat/fiberglass shower module

-"Smooth" wall finish, white (standard) -Integral full wood backing for strength and unlimited accessory placement -On all threshold heights 1-1/2" or taller,

no mud set is required

-On all threshold heights 1-1/4" or shorter, no mud set is required, but an adhesive kit is supplied

*OTHER THRESHOLD HEIGHTS AVAILABLE UPON REQUEST

	UNIT HEIGHT	THRESHOLD HEIGHT
MODEL#	Y	Z*
LSS6337A75B	78-3/4"	3/4" MIN.
LSS6337A2B	80"	2" MAX.

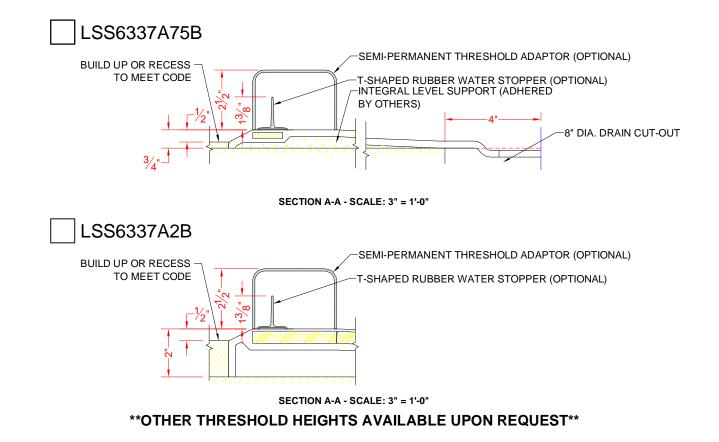
* - SEE BACK FOR DETAIL SECTIONS

PRODUCT SPECIFICATIONS:

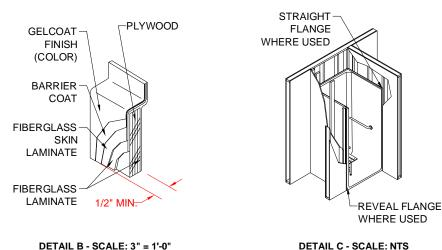
-One piece shower module shall be constructed of gelcoat/fiberglass with full integral plywood backing -Rough-In: Stud opening +1/4" -0" Nominal Dimensions.

C.S.I. FORMAT SPECIFICATION TEXT AVAILABLE

PRODUCT INFORMATION: CODES: ACCESSORIES: -Accessories: Factory installed, unless prone to INSTALLED AT FACTORY: Designed and manufactured in compliance with damage during installation/shipping. Polished the following standards and codes: -Grab bar chrome/satin stainless standard, others available. -A.N.S.I. Z124.2 Standards for Plastic Showers -Seat, folding -Colors: White as standard, others to match any -Mixing valve, pressure balanced, lever handle, -I.P.C. International Plumbing Code -A.D.A. Accessibility Guildelines for Buildings and major fixture manufacturer, also available with pre-plumbed tree to supply elbow sprayable solid surface in many colors -Soap dish Facilities -Custom curb heights, other than shown, are -A.N.S.I. A117.1 Accessible and Usable Buildings available (between min. and max.) and Facilities INSTALLED BY OTHERS: -U.P.C. Uniform Plumbing Code -Curtain and rod -T-Shaped Rubber WaterStopper Kit -Semi-permanent Threshold Adaptor Caulkless drain NOTICE OF LIMITATION: -Recess as needed to meet code -Adhere to floor as required We reserve the right to make revisions without notice in the design of fixtures or in packaging unless this right has specifically been waived at the time the order BEST BATH SYSTEMS INC is accepted. www.best-bath.com 1-800-727-9907 page 1 of 2



TYPICAL FRAMING



WALL SECTION DETAIL

"



page 2 of 2