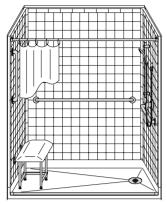
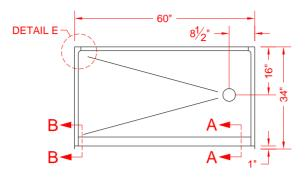
MODEL: 5LRS6033FB17T*

ALL ACCESSORIES OPTIONAL

BARRIER FREE



PERSPECTIVE VIEW - N.T.S.

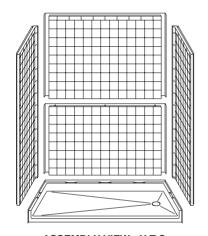


TOP VIEW - SCALE 3 = 1'-0"

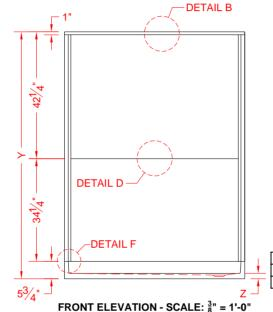


Features:

- -Molded, 5 piece gelcoat/fiberglass shower module with low threshold
- -Available in Right (shown) and Left Drain
- -"RealTile" wall finish, white (standard)
- -Integral full wood backing for strength and unlimited accessory placement
- -On all threshold heights 1-1/2" or taller, no mud set is required
- -Flat upper back wall to avoid interference with windows, grab bars, etc.



ASSEMBLY VIEW - N.T.S.



	HEIGHT	HEIGHT
MODEL#	Υ	Z*
5LRS6033FB17T	82-1/4"	1-3/4" MIN.
5LRS6033FB2T	82-1/2"	2" MAX.

* - SEE BACK FOR DETAIL SECTIONS

UNIT

THRESHOLD

PRODUCT SPECIFICATIONS:

-Multi piece shower module shall be constructed of gelcoat/fiberglass with full integral plywood backing -Rough-In: Stud opening +1/4" -0" Nominal Dimensions.

C.S.I. FORMAT SPECIFICATION TEXT AVAILABLE

PRODUCT INFORMATION:

- -Accessories: Polished chrome/satin stainless standard, others available.
- -Colors: White as standard, others to match any major fixture manufacturer, also available with sprayable solid surface in many colors -Custom curb heights, other than shown, are
- -Custom curb heights, other than shown, are available (between min. and max.)

ACCESSORIES:

INSTALLED BY OTHERS:

-Grab bar

-Seat, folding

- -Mixing valve, pressure balanced, lever handle, preplumbed tree to supply elbow
- -Curtain and rod
- -T-Shaped Rubber WaterStopper Kit
- -Semi-permanent Threshold Adaptor
- -Caulkless drain
- -Window Trim Kit

CODES:

Designed and manufactured in compliance with the following standards and codes:

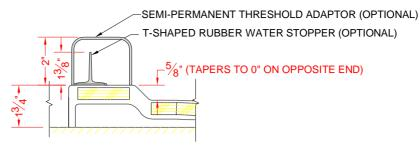
- -A.N.S.I. Z124.2 Standards for Plastic Showers
- -I.P.C. International Plumbing Code
- -U.P.C. Uniform Plumbing Code

NOTICE OF LIMITATION:

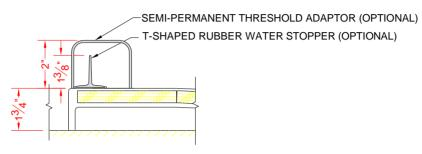


We reserve the right to make revisions without notice in the design of fixtures or in packaging unless this right has specifically been waived at the time the order is accepted.

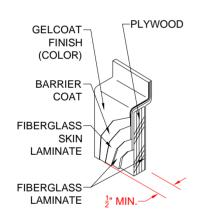
page 1 of 2



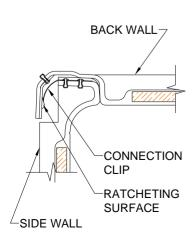
SECTION A-A - SCALE: 3" = 1'-0"



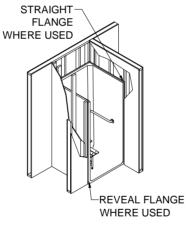
SECTION B-B - SCALE: 3" = 1'-0"



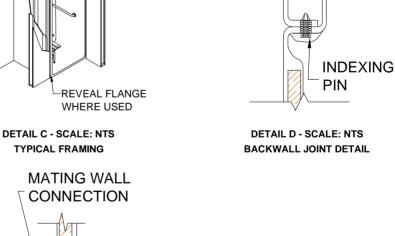
DETAIL B - SCALE: 3" = 1'-0" WALL SECTION DETAIL

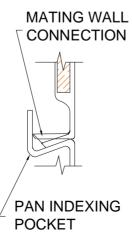


DETAIL E - SCALE: NTS WALL JOINT DETAIL



TYPICAL FRAMING





DETAIL F - SCALE: NTS PAN JOINT DETAIL

